

## **Spring 2021 Enrollment Report**

# VALENCIACOLLEGE

## Historical Academic Year Enrollment

VALENCIACOLLEGE

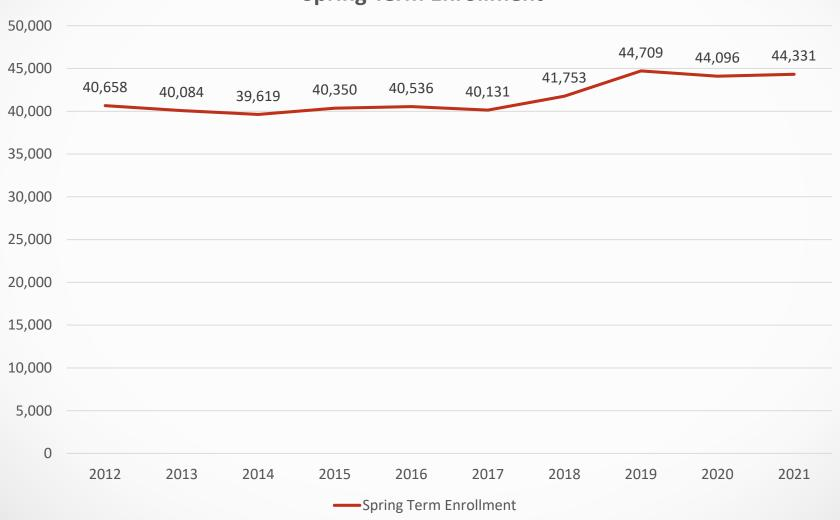
### **Academic Year Enrollment**



## Historical Spring Enrollment



## **Spring Term Enrollment**



# Spring 2021 Enrollment

	Spring 2020 (First Day)	Spring 2021 (First Day)	Change
Headcount	44,096	44,331	0.5%
FTE	13,091	13,078	-0.1%

	Spring 2020 (First day)	Spring 2021 (First Day)	Change
<b>Dual Enrollment</b>	5,544	6,149	10.9%
BASBOL	1,193	1,419	18.9%

# Student Demographics – Spring 2021 VALENCIA COLLEGE

	Spring 2021 First Day Headcount and Percentage of Overall Enrollment
African American	7,456 (16.8%)
Asian/Pacific Islander	2,301 (5.2%)
Caucasian	11.965 (26.9%)
Hispanic	18,353 (41.4%)
Other	4,256 (9.7%)



## Questions?



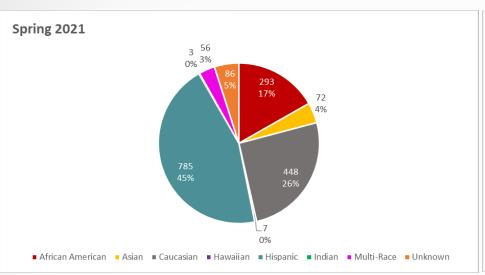
## Backup Slides

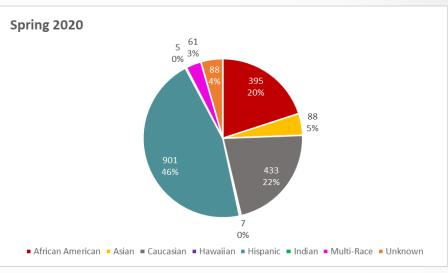
# Student Demographics – Spring 2021 VALENCIACOLLEGE

	Spring 2020 First Day Headcount and Percentage of Overall Enrollment	Spring 2021 First Day Headcount and Percentage of Overall Enrollment
African American	7,408 (16.8%)	7,456 (16.8%)
Asian/Pacific Islander	2,205 (5.0%)	2,301 (5.2%)
Caucasian	11,156 (25.3%)	11.965 (26.9%)
Hispanic	17,726 (40.2%)	18,353 (41.4%)
Other	5,601 (12.7%)	4,256 (9.7%)

## FTIC Comparison— Spring 2021-2020





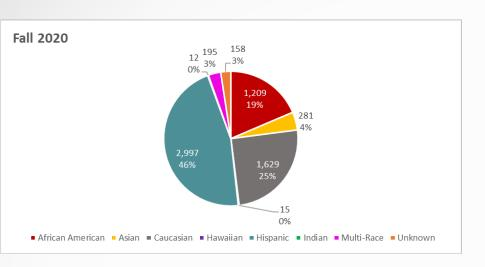


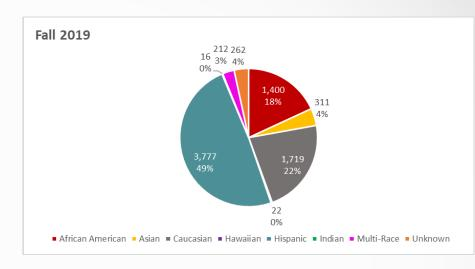
Spring 2021	Current Headcount	% of total	Spring 2020 Previous Headcount	% of total
Total	1,750		Total 1,971	
African American	293	16.7%	African Amer 395	20.0%
Asian	72	4.1%	Asian 88	4.5%
Caucasian	448	25.6%	Caucasian 433	22.0%
Hawaiian	7	0.4%	Hawaiian 7	0.4%
Hispanic	785	44.9%	Hispanic 901	45.7%
Indian	3	0.2%	Indian 5	0.3%
Multi-Race	56	3.2%	Multi-Race 61	3.1%
Unknown	86	4.9%	Unknown 88	4.5%



## FTIC Comparison—Fall 2020-2019







Fall 2020	Current Headcount	% of total		Fall 2019	Previous Headcount	% of total
Total	6,496			Total	7,712	
African American	1,209	18.6%		African Ame	1,400	18.2%
Asian	281	4.3%		Asian	311	4.0%
Caucasian	1,629	25.1%		Caucasian	1,719	22.3%
Hawaiian	15	0.2%		Hawaiian	22	0.3%
Hispanic	2,997	46.1%		Hispanic	3,777	49.0%
Indian	12	0.2%		Indian	16	0.2%
Multi-Race	195	3.0%		Multi-Race	212	2.7%
Unknown	158	2.4%		Unknown	262	3.4%